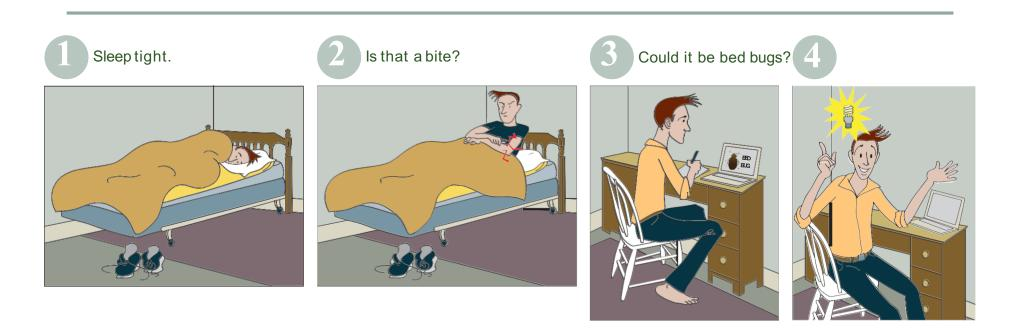


Matthew Frye, New YorkState Integrated Pest Management Program, Cornell University







Cornell Cooperative Extension














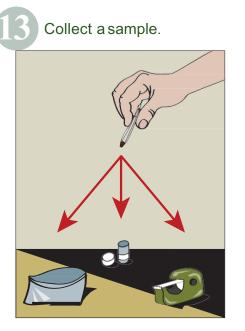
... the bedframe

and headboard

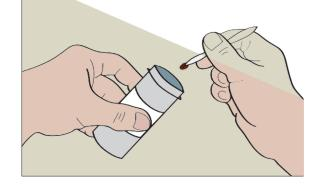


Seal insect in a plastic bag ...





... or place insect in a pill jar ...



Α B

С

... or seal insect in clear tape.

ĥ



Visit a county Extension office, or give sample to property management or pest control technician






Other insects may look like bed bugs. Correct identification is important.



Bed bug bites itch ...









Learn about bed

bug biology.

23... but they are not known to transmit any disease.









Bed Bug Management—One Step at a Time! Step 2: Get Rid of Clutter

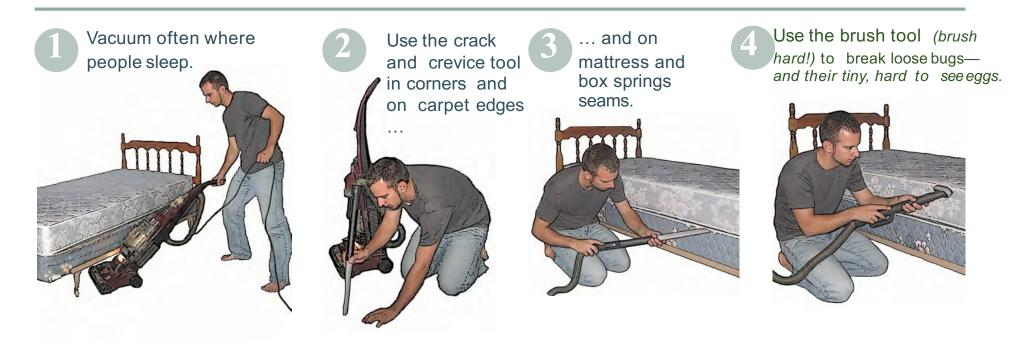
Matthew Frye, New YorkState Integrated Pest Management Program, Cornell University





Bed Bug Management—One Step at a Time! Step 3: Vacuum Here, There, Everywhere

Matthew Frye, New York State Integrated Pest Management Program, Cornell University



Plug the hose end with a thick, wadded towel so bugs won't sneak out.



Place vacuum bag in a trash bag— or empty the canister





Knot the bag tightly ...



... and put it in the trash—outside.



Wash the crevice tool, brush (and anything else you used) in hot, soapy water.



Bed Bug Management—One Step at a Time! Step 4: Clean Mattress and Bed Frame

Matthew Frye, New York State Integrated Pest Management Program, Cornell University



Bed Bug Management—One Step at a Time! Step 5: Heat Treat Everything That's Safe to Wash

Matthew Frye, New York State Integrated Pest Management Program, Cornell University







Fold laundry at home.

Wash items as needed; follow label instructions.



Keep clothes basket off the floor—and inspect before filling.

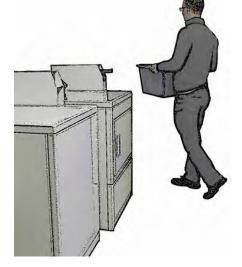


8 Dry nee

Dry items as needed.




Store clean items separately (be sure lids fit tightly) till bugs are gone.





Bed Bug Management—One Step at a Time! Step 6: Make Your Bed anIsland

Matthew Frye, New YorkState Integrated Pest Management Program, Cornell University







Bed Bug Management—One Step at a Time! **Step 7: How to Dispose of an Infested Mattress**

Matthew Frye, New YorkState Integrated Pest Management Program, Cornell University










adultbug

castskins


Do not move an infested mattress! This can spread bugs to other rooms.



Cover infested mattress and box spring with plastic mattress bag.



Covers prevent bugs from falling off and infesting other rooms.



Stop the spread! Let others know NOT to take your mattress.



Produced by the New York State Integrated Pest Management Program, which is funded through Cornell University, Cornell Cooperative Extension, the New York State Department of Agriculture and Markets, the New York State Department of Environmental Conservation, and USDA-NIFA. Illustration and design by Karen English, New York State IPM Program. Cornell Cooperative Extension provides equal program and employment opportunities. © 2013 Cornell University and the New York State IPM Program. Posted 9/2013 at https://ecommons.cornell.edu/handle/1813/41246/discover?query=%22NYS+IPM+Type%3A+Bed+Bugs +Illustrated%22